

Project:		Type:
Drawn by:	Catalogue #:	Date:

Series Spec Sheet

VT4

FLUORESCENT LIGHT FIXTURE

1 & 2 lamps

The VT4 series of IP65 rated linear fluorescent fixtures are sealed against water and moisture making them ideal for wet and damp locations. Uniform gasketing is inserted around the entire housing, ensuring a complete seal. The polycarbonate housing and lens are corrosion resistant and will not rot or rust. A high performance, metal reflector provides superior light output and helps dissipate ballast heat.

FEATURES AND SPECIFICATIONS

• Construction

Ballast

- T5 & T5H0: Our fixtures come standard with electronic program start ballasts.1
- T8: Our fixtures come standard with electronic program start ballasts.1

Housing

- Lightweight, flexible, durable and sealed polycarbonate construction
- Integral gasket forms uniform, long-life seal around the entire enclosure
- Reinforced plastic lens latch clips
- UV stabilized, high clarity lens with prismatic cut-off
- Sealed strain relief/cable gland kit included

Self-Powered Emergency Back-Up (Optional)

- High-performance, sealed Ni-Cad battery
- 90 minutes emergency duration (standard)
- Automatic transfer and battery charger

Reflector

High efficiency, white metal reflector shaped for optimal light output

Mounting

- Row mount aligners molded into housing ends
- Stainless steel mounting hardware for wall, ceiling or suspended mounting

Compliance

- Suitable for damp & wet locations
- IP65
- CSA Certified





End view







quick

fluorescent fixture

wet location





OVERVIEW

Light source	Fluorescent
Watts (W)	28, 32, 54
Lamp type	T5, T5H0, T8

¹ Dimming ballasts and other ballast types are optional.



QUICK SHIP AND TECHNICAL SPECIFICATION TABLE : 1

Part number	Watts	Volts	Number of lamps	Lamp type	
	(W)	(VAC)	or rumpo	туро	
VT4F2T5H0054-W	54	120-277	2	T5H0	
VT4F2T5H0054-H	54	347	2	T5H0	
VT4F2T8032-A	32	120	2	T8	
VT4F2T8032-W	32	120-277	2	T8	
VT4F2T8032-H	32	347	2	T8	

1 QUICK SHIP: Product availability is subject to change without notice. Please contact your Stanpro customer service representative to confirm inventory levels at time of order.

ORDERING GUIDE

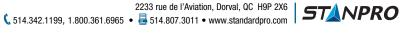
VT4								/		/		
Series	es Number Lamp Watts Operation		eration	Volts		Ballast type 4		Options				
	of lamps	type	(W)				(V)					
VT4	F1 - 1	T8	032 - 32	Blank -	AC only	A -	120	FRZ ² -	Low ambient starting	TAN -	Tandem mount	
	F2 - 2		200		(standard)	E -	277		temperature (-29°C)	FU -	Fuse	
		T5	028 - 28	DL1 -	Dual AC and	Н -	347	PSP ³ -	Program start	FLN -	Frosted lens	
		T5H0 ¹	054 - 54		emergency	W -	120-277		parallel ballast	L6 -	6' cable length	
								LBF - Low ballast factor		L10 -	10' cable length	
								(T8 only) SR - Specular reflector alano		Specular reflector alanoid 320		
								HBF -	HBF - High ballast factor (not available for 1 lamp)		(not available for 1 lamp)	
									>1.0 (T8 only)	SS -	SS - Stainless steel latches	
										DIM14 - Dimming ballast 0-10 V DC		
										DIM24 -	Dimming ballast line voltage 120 V	
										0S ⁵ -	Occupancy sensor	
									HT ⁶ - Hi		High ambient temperature	
											40°C. (T5H0)	
										TP7 -	Vandal resistant screws	

¹ Available for 120 V, 120-277 V only

ACCESSORIES (order separately)

Part number	Туре
HAR06-TPBIT-UDR	Tamper Proof 2" Steel Power Bit

Data is based upon tests performed in a controlled environment. Actual performance can vary depending on operating conditions. All products are subject to change or may be discontinued any time without notice.



Available with Program Start 18 ballasts.

3 Due to the fact that not all lamp/ballast combinations are compatible, please consult factory.

⁴Available 120 V only

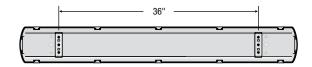
To see available options, please consult the occupancy sensors section.

VT4 fixtures used with T5H0 54W lamps rated for max. temperature: 25°C. For higher ambient temperatures (up to 40°C), please consult factory.

1 tamper proof bit required per order (see accessories).



DIMENSIONS







OCCUPANCY SENSORS

ON-OFF SENSORS

Detection - On at (Detection Area) % during (Hold Time) min. Off

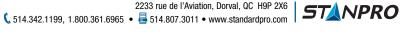
Part number	Position	Volts (V)	Technology	Height (ft)	Detection Area (%)	Hold time (min)	Daylight min level (lux)	Remote ¹	Location ² (°C)
OSE-P0-0301	External	120-347	PIR	20-40	100	20	N/A		Dry, -10 to +70
OSE-P0-0501	External	120-347	PIR	15-40	100	15	3 000	OSI-FSIR-100	Dry, 0 to +70
0SE-P0-0502	External	120-347	PIR	15-40	100	15	3 000		Dry, 0 to +70
0SE-P0-0701	External	120-277	PIR	20	100	15	N/A		Wet, -40 to +70
OSE-P0-0801	External	347	PIR	20	100	15	N/A		Wet, -40 to +70

¹ To be ordered separately.

For more settings visit

www.standardpro.com/documentation/technical-information/

Data is based upon tests performed in a controlled environment. Actual performance can vary depending on operating conditions. All products are subject to change or may be discontinued any time without notice.



² Verify fixture temperature for compatibility with sensor.